Introduction to Structural Design



Me standing on top of an arch I built using the CASTonCAST system

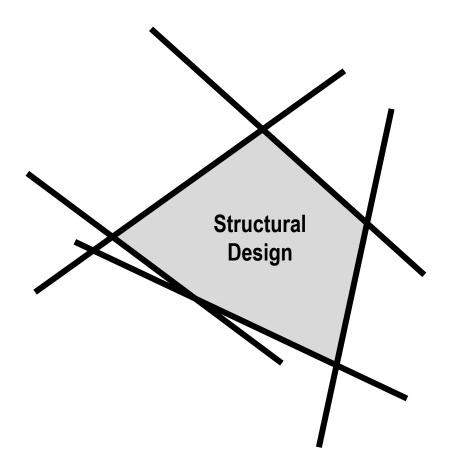


Table of Contents

- 1. What is Structural Design?
- 2. Aim, content and structure of the course
- 3. Introduction to Graphic Statics

Table of Contents

- 1. What is Structural Design?
- 2. Aim, content and structure of the course
- 3. Introduction to Graphic Statics




1. Without structure there is no architecture



A tent somewhere in the icy mountains

2. Structures without architecture are just structures



Eladio Dieste: Atlantida Church, 1960

3. What is the purpose of the structure? What is the meaning of the structure?



Collapse of a building due to earquake



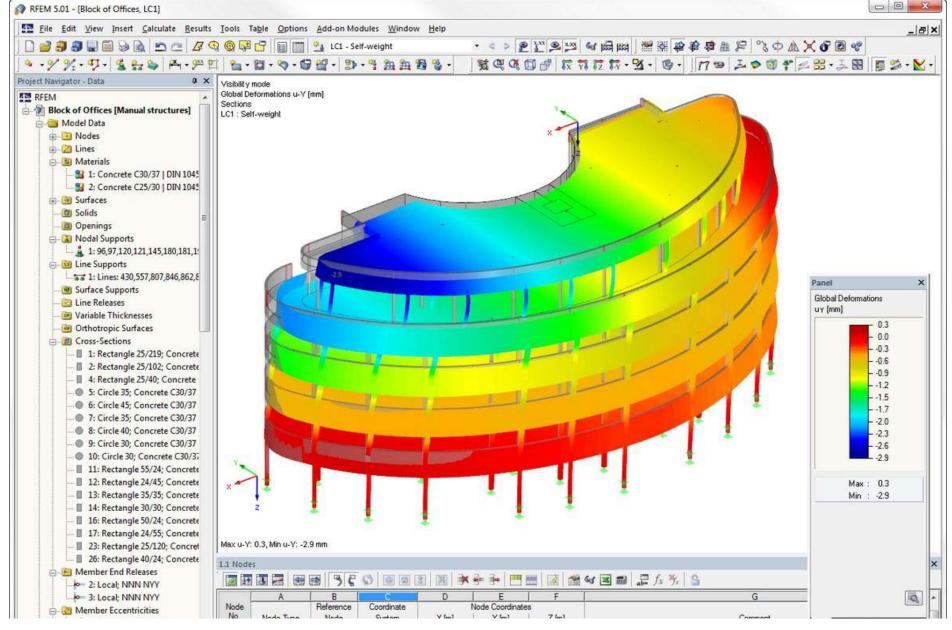
Daniel Libeskind: Royal Ontario Museum, Toronto, 2007.

4. Structural Design is not about doing mathematical calculations

«Structural design is concerned with much more than science and techniques: it is also very much concerned with art, common sense, sentiment, aptitud, and enjoyment of the task of creating opportune outlines to which scientific calculations will add finishing touches, substantiating that the structure is sound and strong in accordance with the requirements.

Mathematics is merely a convenient tool by which the designer determines the physical proportions and details of a planned structure in order to transform his ideas from the lines of a blueprint to the actuality of a finished structure»

Eduardo Torroja




FEM structural analysis of a building.

5. Form matters

"The resistant virtues of the structures that we make depend on their form. It is through their form that they are stable and not because of an awkward accumulation of materials. There is nothing more noble and elegant from an intellectual point of view than this, resistance through form".

Eladio Dieste



Model of Heinz Isler showing the structural resistance of doubly-curved surfaces



Heinz Isler: Sicli Company Building, Geneva, 1970

6. Nature knows something...but don't directly imitate nature



Spiderweb

"It's not very scientific to take nature as a model; nature can't be imitated because it's very complex. In principle it seems very simple but it is actually very complicated and should not be interpreted mistakenly. People say that I focus on bioology only to create new structure, but that's not true. I am just very curious to know what nature is".

Frei Otto

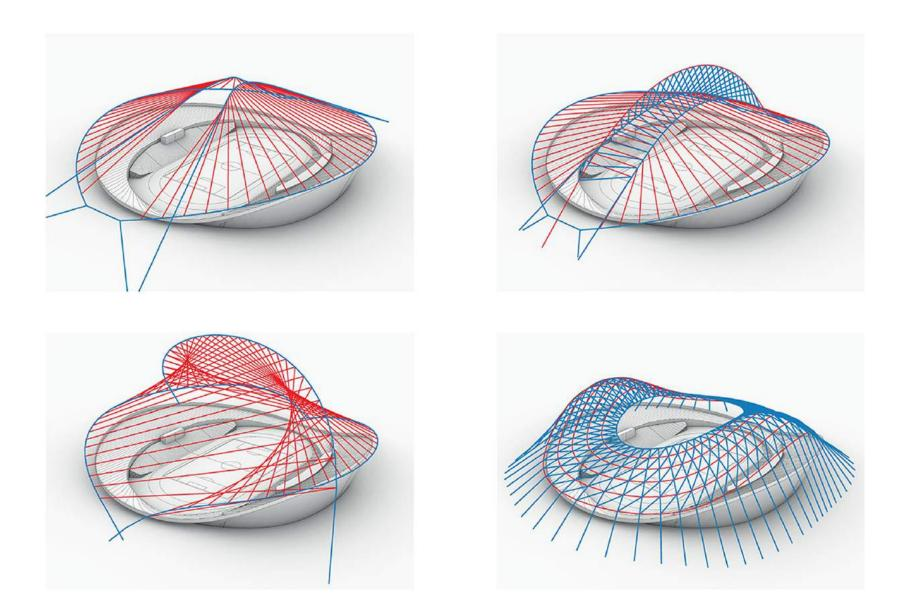


Frei Otto: Montreal Pavilion, Montreal, 1967.

7. Creativity is essential

"During the conceptual phase in particular, it is imperative for the engineer to pay special attention to the internal forces, to make the load-bearing form congruent with these forces and, most importantly, to exhaust the possibilities offered by three-dimensional structural analysis".

Joseph Schwartz



Patrick Ole Ohlbrock and Pierluigi D'Acunto: Combinatorial Equilibrium Modelling



8. Each material likes a certain form

«To express is to drive. And when you want to give something presence, you have to consult nature. And there is where design comes in.

And if you think of brick, for instance, and you say to brick:
'What do you want, brick?'
And brick says to you:
'I like an arch.'
And if you say to brick:
'Look, I want one, too, but arches are expensive and I can use a concrete lintel.'
And then you say:
'What do you think of that, brick?'
Brick says:
'... I like an Arch' »

Louis I. Kahn



Louis Kahn: Fort Wayne Performing Arts Theater, Indiana, 1958-73.

9. The term efficiency can be very confusing



Felix Candela, Los Manantiales restaurant, 1958



Felix Candela, Los Manantiales restaurant, 1958

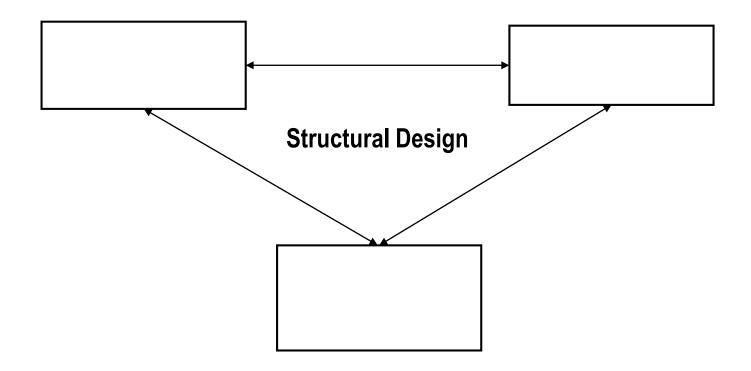
10. A building whose architecture and structure are not close together reflects a bad relationship between the architect and the engineer.



Frank Gehry, Los Angeles Concert Hall, 2003



Frank Gehry, Los Angeles Concert Hall, 2003





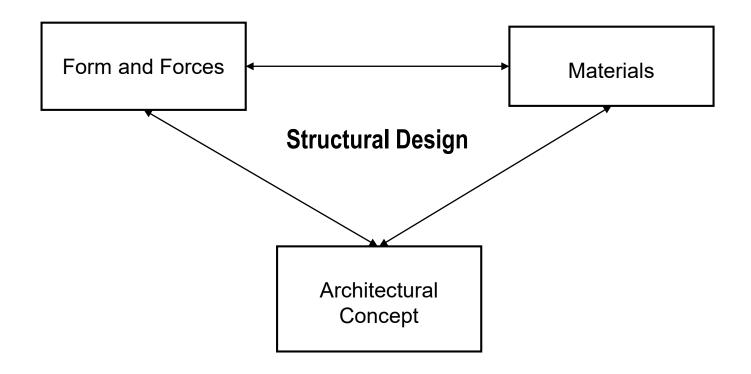


Table of Contents

- 1. What is Structural Design?
- 2. Aim, content and structure of the course
- 3. Introduction to Graphic Statics

BACHELOR

Structural

Design

II

MASTER

Form and	Force		
	Total Control	1	100

Structural

Design

I



Structural

Design

III




Structural

Design

IV






Structural

Design I

Computational Computational



Structural

Design II



Architecture

and

Structure

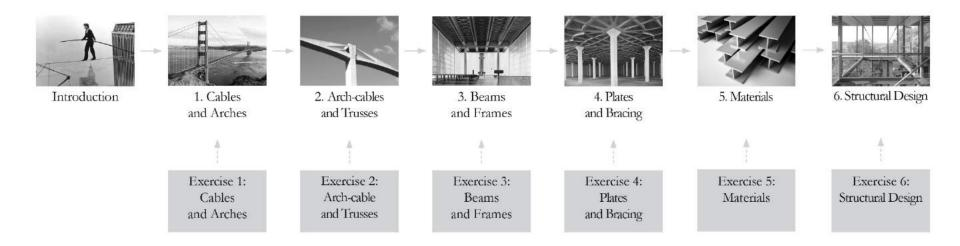
History and Theory

Force

Material

Form

Introduction to Structural Design



At the conclusion of this course, students will be able to:

- Visualize the internal forces within two-dimensional structural elements.
- Understand the relationship between the form of a structure and the internal forces within it.
- 3. Identify the most important structural typologies.
- 4. Use graphic statics for the form-finding and analysis of structures.
- 5. Carry out basic dimensioning of structural elements.
- 6. Conduct basic assessment of the structural behaviour of a building.
- 7. Understand the structural and architectural possibilities of the most important building materials.

Schedule

Week	Date	Туре	Title
1	17.09.2020	Lecture 0	Introduction
2	24.09.2020	Lecture 1	Cables and Arches
3	01.10.2020	Exercise 1	Cables and Arches
4	08.10.2020	Lecture 2	Arch-cables and Trusses
5	15.10.2020	Exercise 2	Arch-cables and Trusses
-	22.10.2020	-	Seminar Week
7	29.10.2020	Lecture 3	Beams and Frames
8	05.11.2020	Exercise 3	Beams and Frames
9	12.11.2020	Lecture 4	Plates and Bracing
10	19.11.2020	Exercise 4	Plates and Bracing
11	26.11.2020	Lecture 5	Materials
12	03.12.2020	Exercise 5	Materials
13	10.12.2020	Lecture 6	Structural Design
14	17.12.2020	Exercise 6	Structural Design



Table of Contents


- 1. What is Structural Design?
- 2. Aim, content and structure of the course
- 3. Introduction to Graphic Statics



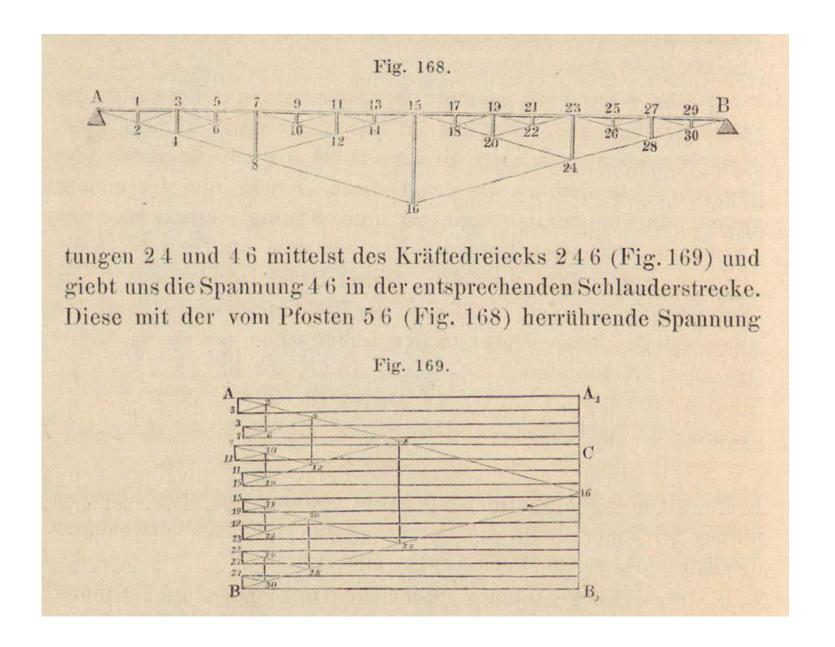
Carl Culmann 1821 - 1881



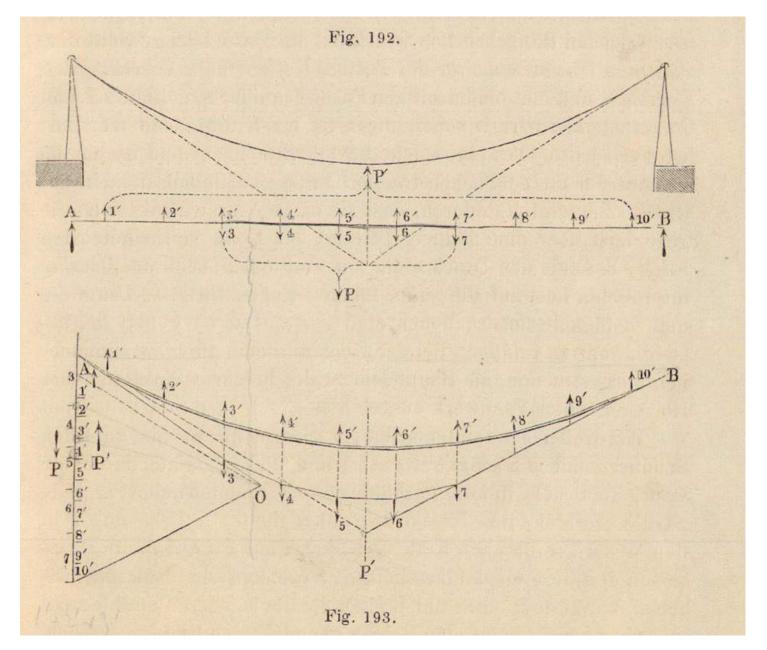
Luigi Cremona 1830 - 1903



Karl-Wilhelm Ritter 1847-1905



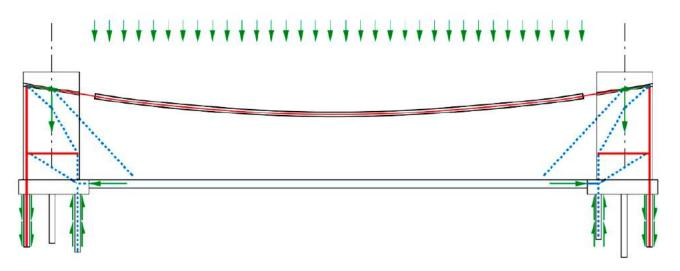
Carl Culmann, Die graphische Statik, S. 465



Carl Culmann, Die graphische Statik, S. 556


- Visualization of the internal forces in a structure
- Understand the relationship between the form and internal forces
- It can be used to analyze and design structures

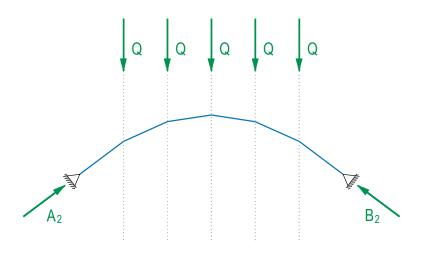


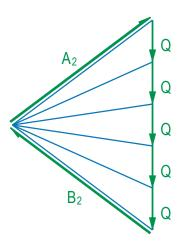


Alvaro Siza, Cecil Balmond: Expo Pavillion of Portugal, Lissabon, 1998

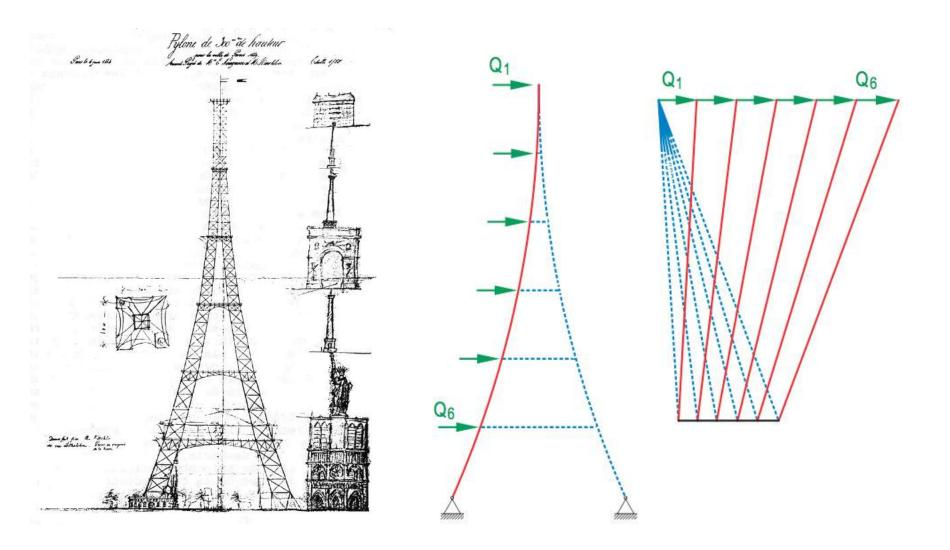






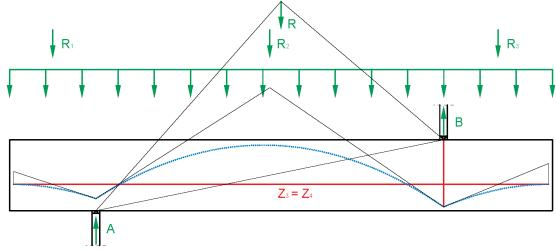


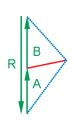


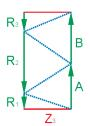


Structural Design Concept of the Eiffel Tower



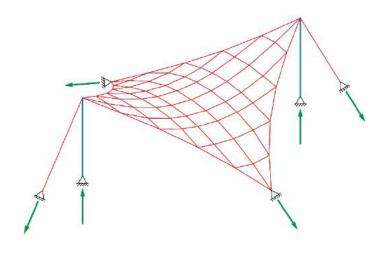







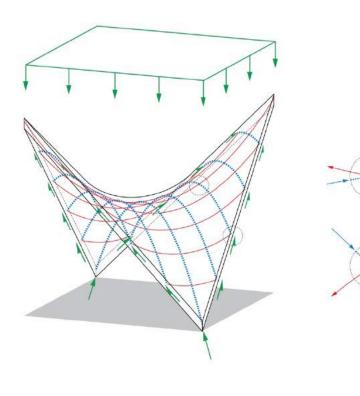
Maison á Floirac, Bordeaux, 1998, Arch.: Rem Koolhaas, Eng.: Cecil Balmond



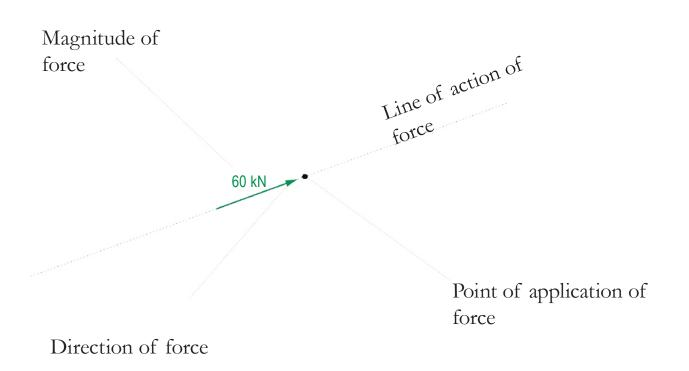


Frei Otto: Montreal Pavilion, Montreal, 1967.

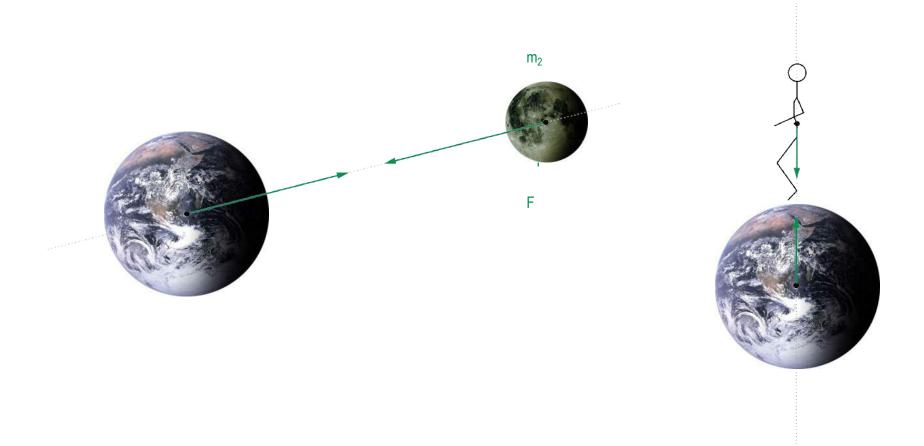














Types of loads



Types of loads





Types of loads

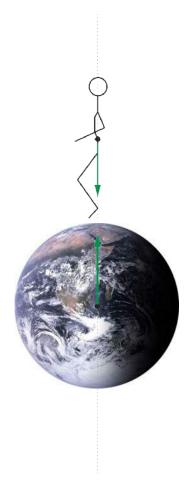


Types of loads

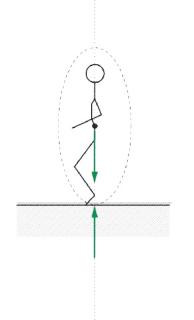




Types of loads



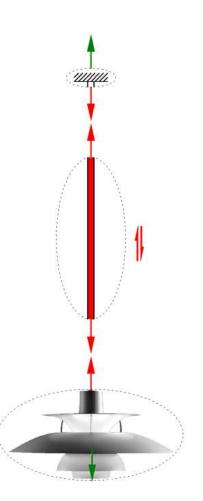
Form diagram in Subsystem




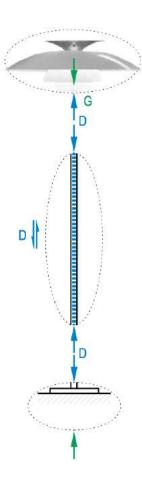
Force diagram



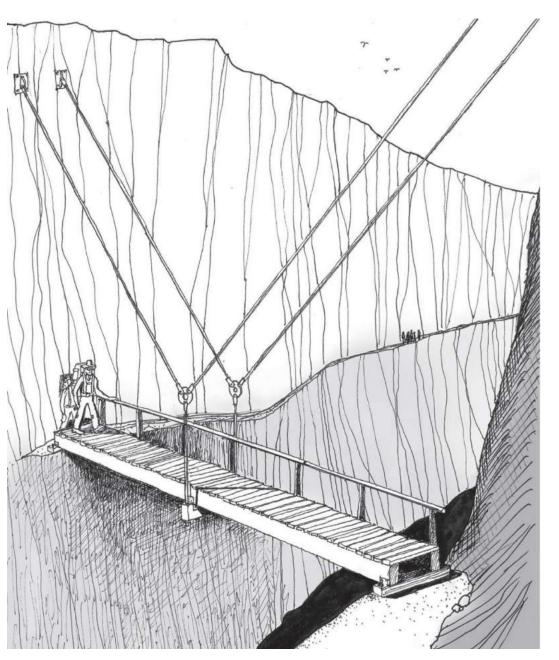


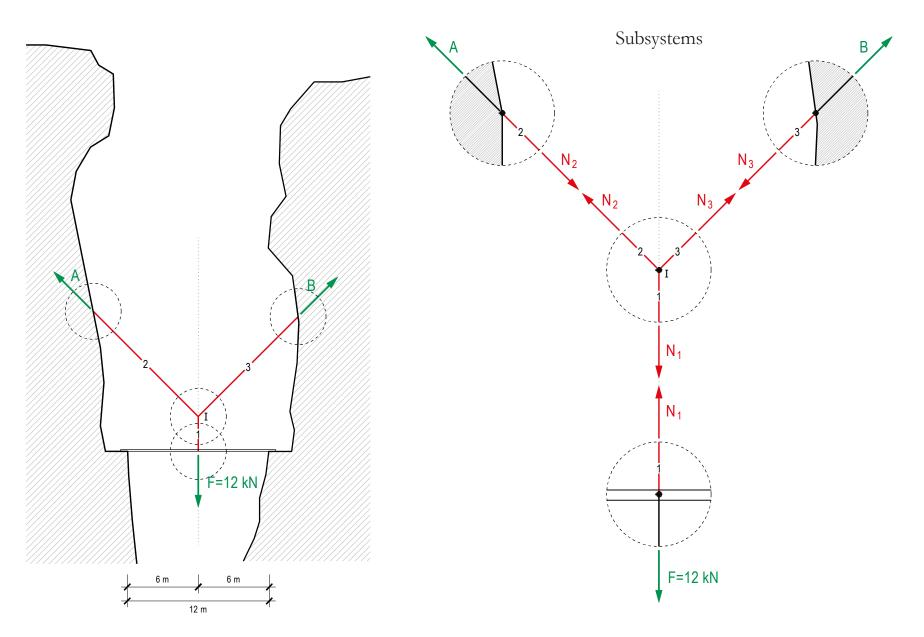


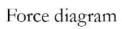


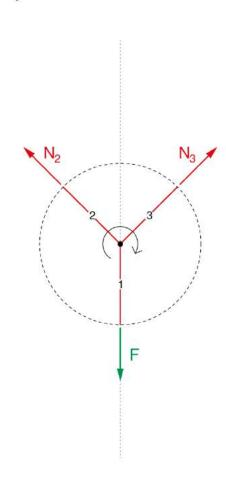


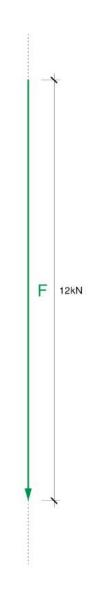
Internal forces



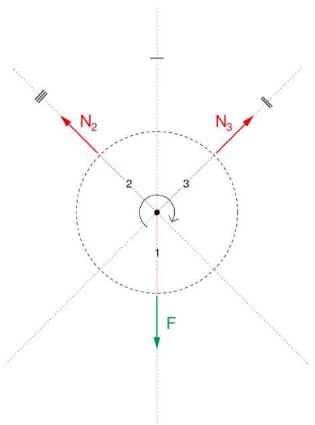


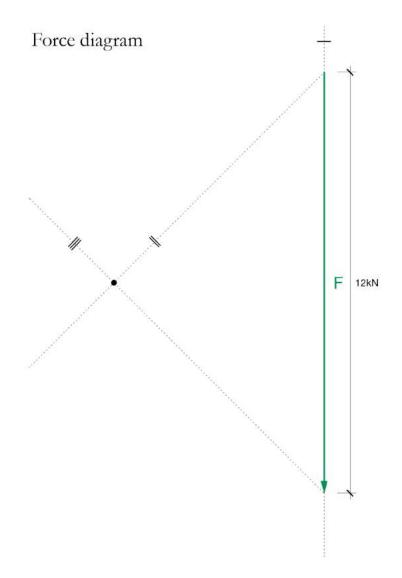




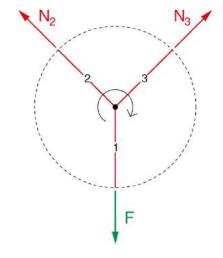


Scale 1 cm = 1 kN

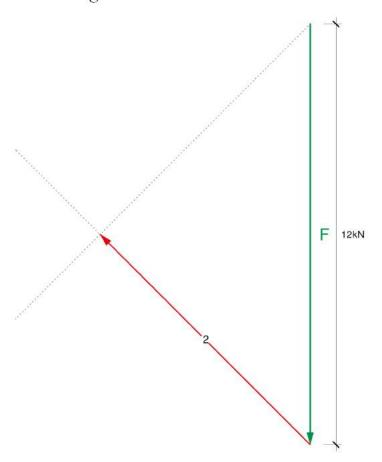




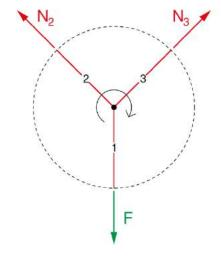
Scale 1 cm = 1 kN



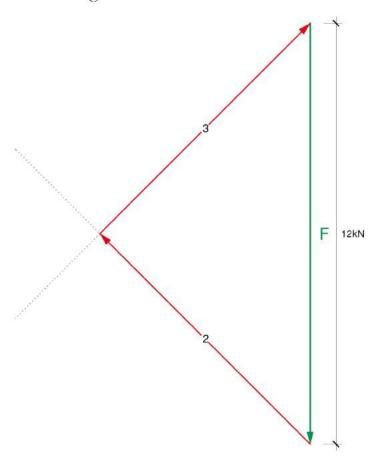
Force diagram



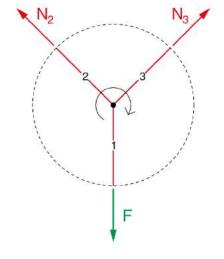
Scale 1 cm = 1 kN

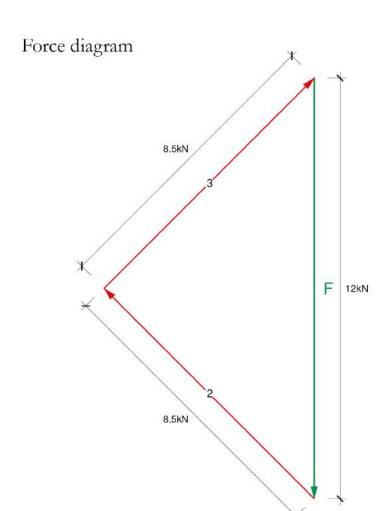


Force diagram

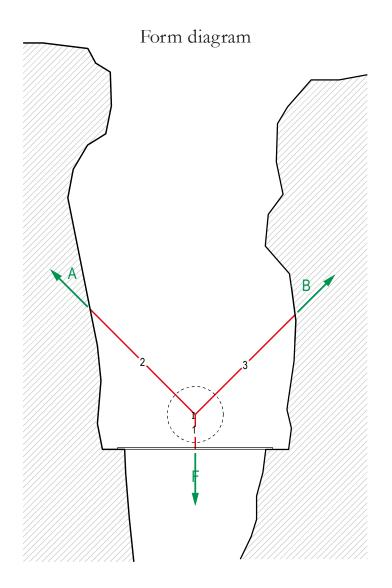


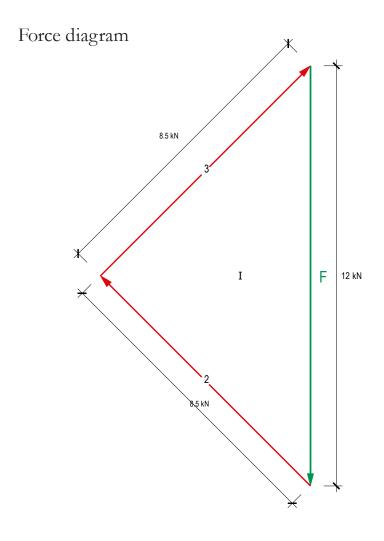
Scale 1 cm = 1 kN





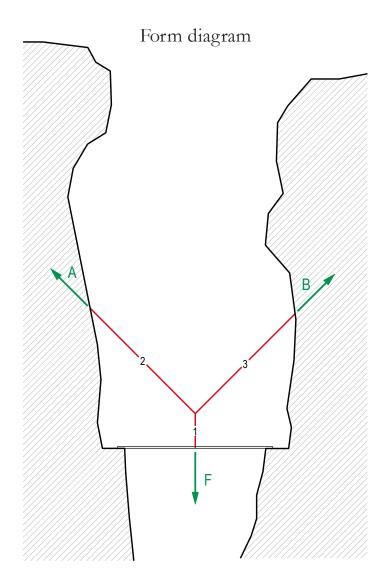
Scale 1 cm = 1 kN

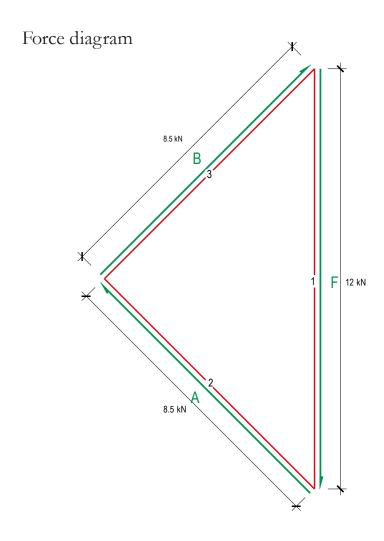




Scale 1 cm = 1 kN

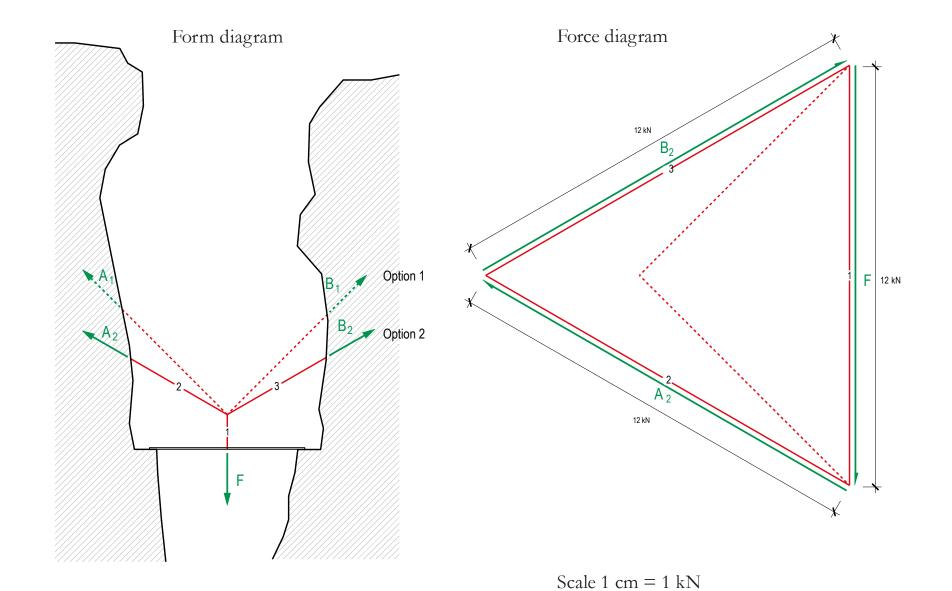




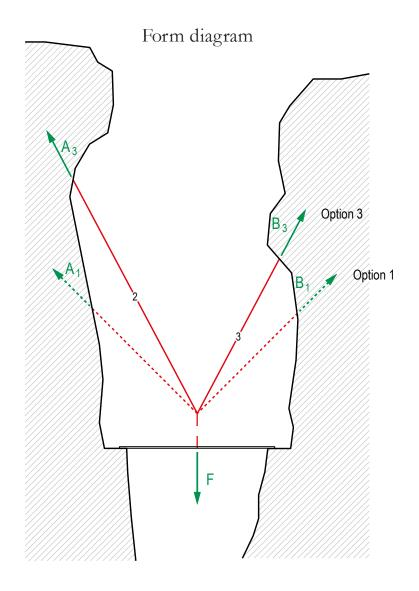


Scale 1 cm = 1 kN

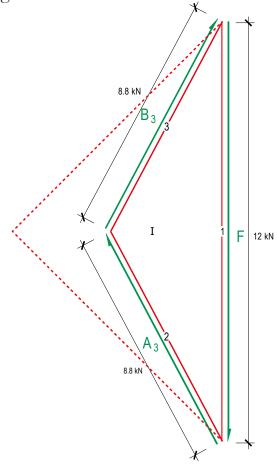




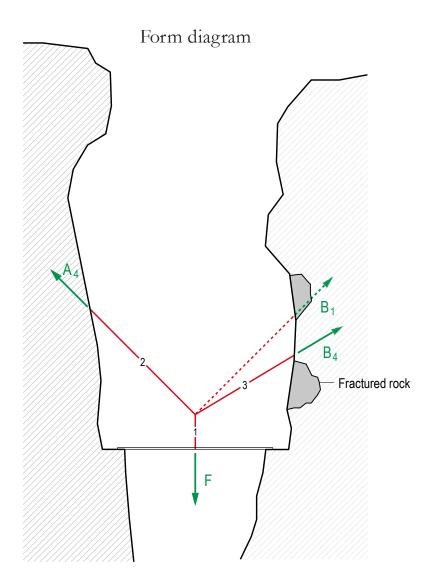
Eligensia in Tedericke Pedrobule Elisa

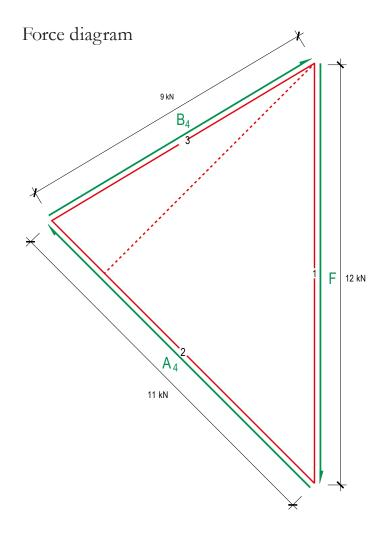


Force diagram

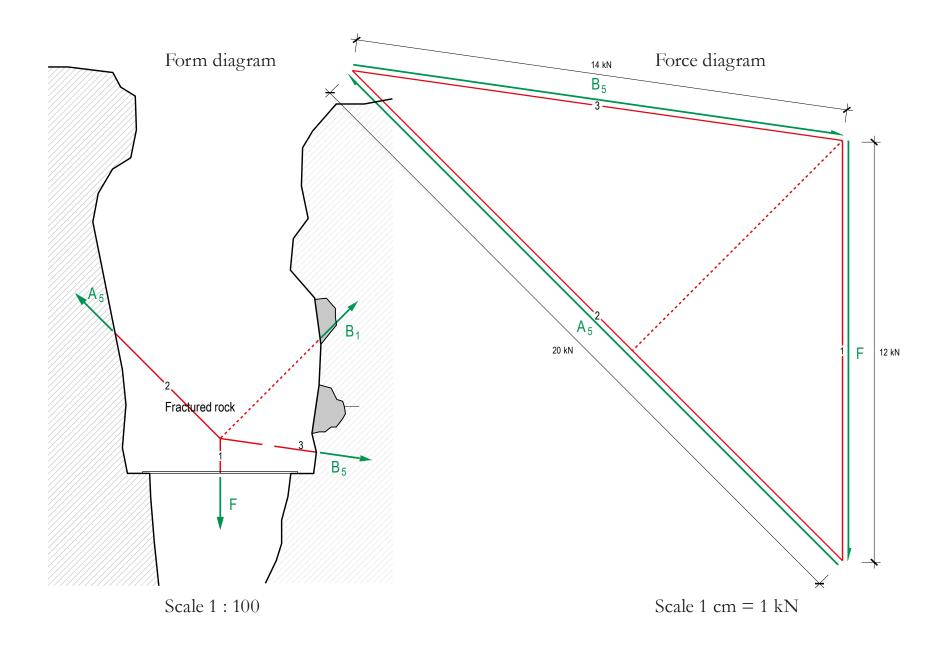


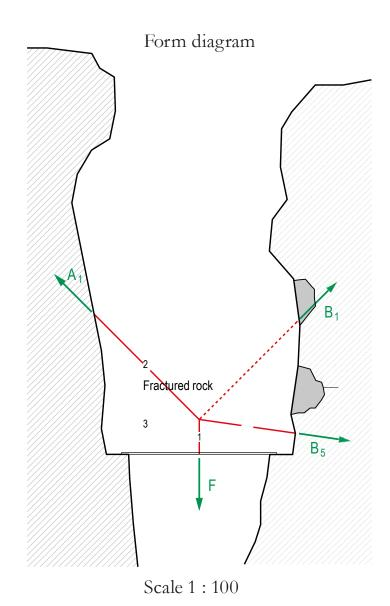
Scale 1 cm = 1 kN



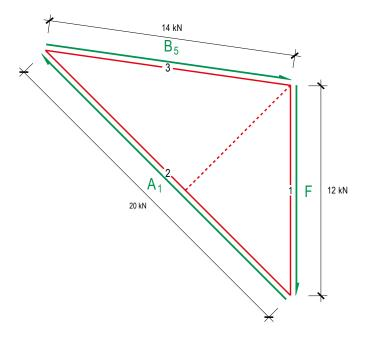


Scale 1 cm = 1 kN

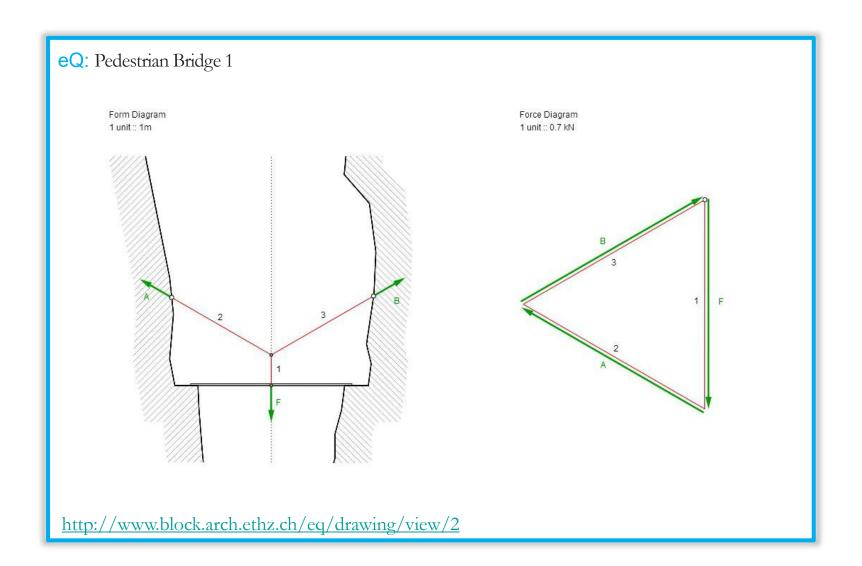


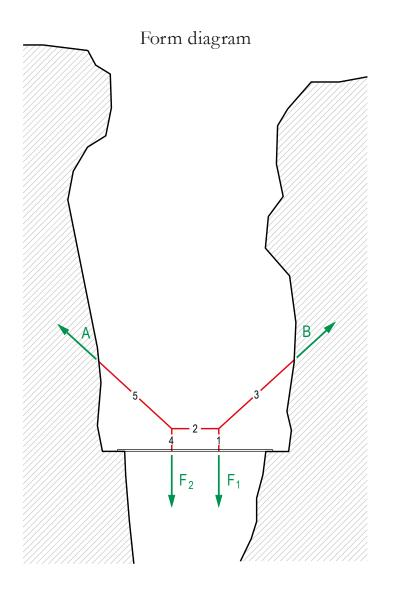


Force diagram

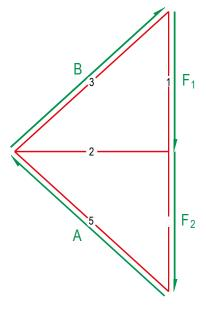


Scale 1 cm = 2 kN



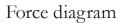


Force diagram

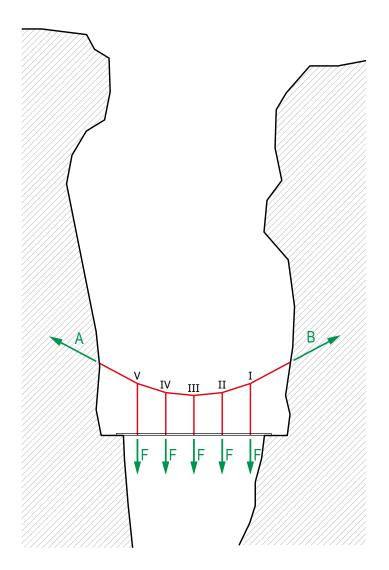


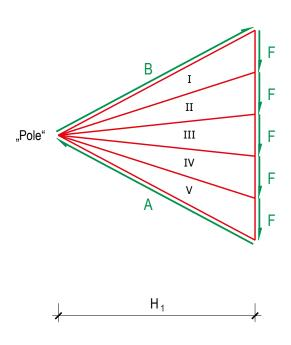
Form diagram

Scale 1:100




Scale 1 cm = 1 kN




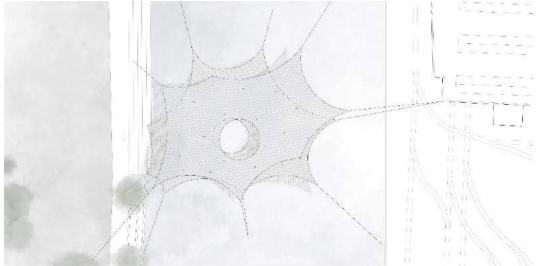


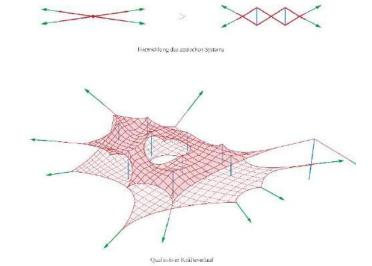


Irving Morrow: Golden Gate Bridge, San Francisco, 1933









Matheo Michels, Christian Ort, Agnieszka Latak and Rebecca Witz

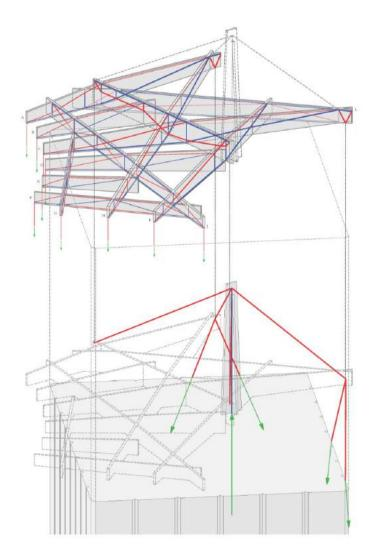
Grandriss 1:300






Matheo Michels, Christian Ort, Agnieszka Latak and Rebecca Witz










Roman Dürst, Marc Over, Maria Theis and Silvio Koch

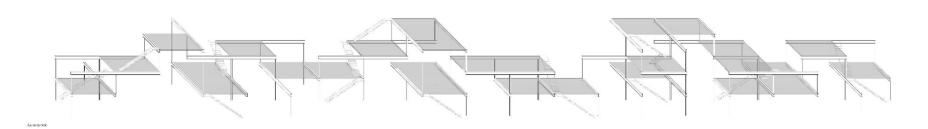




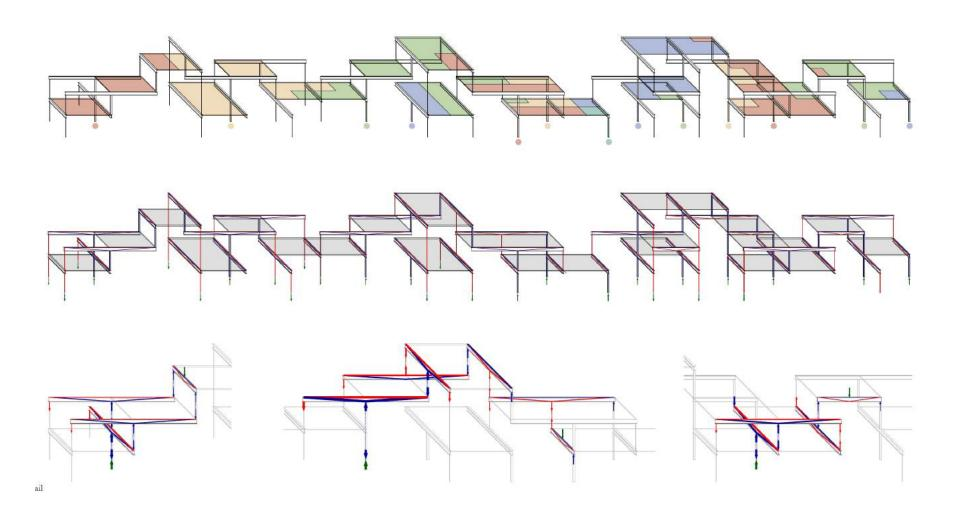
Roman Dürst, Marc Over, Maria Theis and Silvio Koch







Artai Sanchez, Kerstin Spiekermann, Nadja Widmer and Nicolas Wild



Artai Sanchez, Kerstin Spiekermann, Nadja Widmer and Nicolas Wild

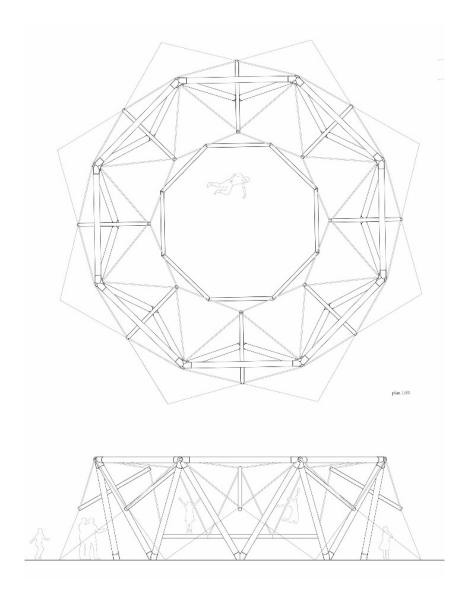




Artai Sanchez, Kerstin Spiekermann, Nadja Widmer and Nicolas Wild

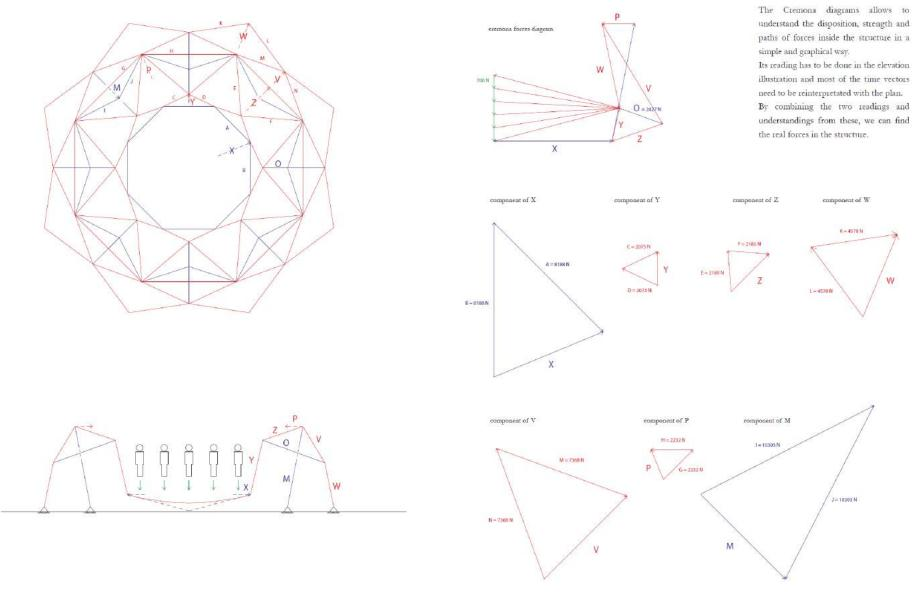






Valentin Locher, Julien Tacca, Böwing Nick and Vetterli Noemie





Valentin Locher, Julien Tacca, Böwing Nick and Vetterli Noemie

